


Make your LMS yours

Customize Litmos Training to support your brand



Learners need more than courses and content. For real learning success, the experience matters.

Learner experience is at the core of a thriving learning culture. If the experience of the LMS environment feels welcoming, familiar, and engaging, learners will embrace it and come back for more. If it feels bland, isolated, and uninteresting, don't expect them to wholeheartedly adopt your programs, even if the content itself is great.

Custom brand for a better learner experience

One of the best ways to draw learners into Litmos Training is to custom brand it. If you have basic CSS and HTML knowledge, you can customize your instance down to the finest details from fonts and colors to headers and footers and more. Be sure to adhere to your organization's brand guidelines! Doing so will connect learners to the uniqueness of your company's learning culture.

So, what can you customize?

Logo Get your logo loaded up from the get-go! Make sure you size it right and choose color and background selections according to brand guidelines

Login Greet learners right at the gate. Design your login screen to welcome users into their home for learning and development. You may

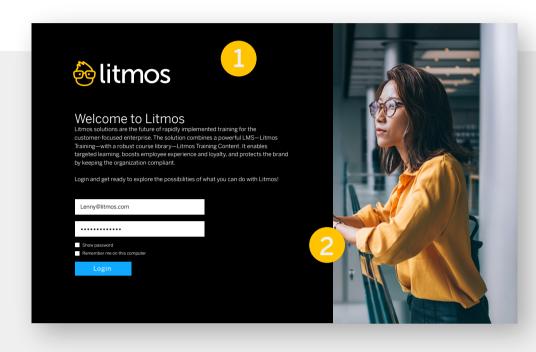
so they can jump right in from another system. Pop-up message After login, this message further welcomes learners and guides them to ecommended training o


even enable single sign-on

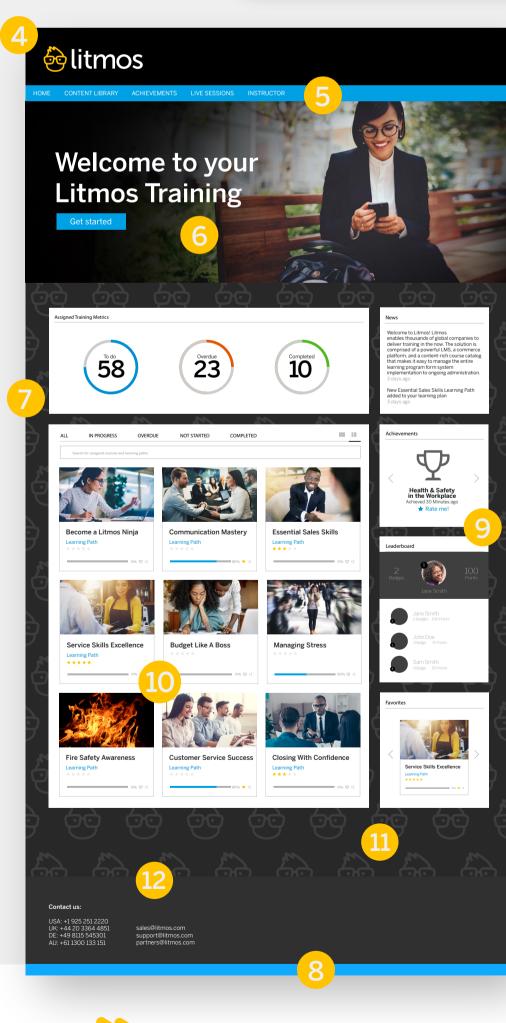
other key info. Custom HTML enables you to format it as you please with graphics, text, layouts, etc. Header

header for both admin and learner views. Pro tip: Mirroring your company's website can make learners feel more at home.

Keep your brand top-of-mind by customizing the global







Determine how learners navigate the LMS by choosing from different interface options. You can set top, horizontal navigation or a

Navigation

vertical menu that appears as a sidebar with icons. Banner

Here's prime real estate to

communicate with learners in a big, bold way. Maybe an image with a welcome message or links to featured courses or even a video? **Fonts**

Make your marketing team

happy and never stray from

your company's chosen fonts. It's an easy but effective way to fuse the brand with the learning experience. Colors

It's important to stick to the

proper palette in the brand guidelines to support the company's look and feel. Widgets

Decide what you want your learners to see. Select from an array of widgets including

News, Leaderboard, Assigned Training, Metrics, ILT Calendar, Recently Viewed, and more. Course tiles Upload a custom image for

each of your courses to draw more attention and create greater visual interest.

> No need to be limited to standard gray. It's a best practice to build backgrounds consistent with your company's website to further increase the visual sophistication of your LMS.

Backgrounds

12 Footer A custom footer has great potential to serve up useful

> information. You could use this area to link to other resources, list contact info, or recreate the footer from your website.



Go deep! Complete courses on customizing Litmos

www.litmos.com

to sample Custom CSS and JavaScript code snippets.

Training in the Instance Customization Pro Learning Path in the Litmos Dojo. You'll get step-by-step instructions and access

© 2023 Litmos US, L.P. and affiliates. All rights reserved. Litmos products and services mentioned herein as well as their respective logos are trademarks or registered trademarks of Litmos (or a Litmos affiliate company) in the United States and other countries. All other product and service names mentioned are the trademarks of their respective companies.

These materials are provided by Litmos for informational purposes only, without representation or warranty of any kind, and Litmos or its affiliated companies shall not be liable for errors or omissions with respect to the materials. The only warranties for Litmos company products and services are those that are set forth in the express warranty statements accompanying such products and services, if any. Nothing herein should be construed as constituting an additional warranty.

No part of this publication may be reproduced or transmitted in any form or for any purpose without the express permission of Litmos The information contained herein may be changed without prior notice. Some software products marketed by Litmos and its distributors contain proprietary software components of other software vendors. National product specifications may vary.